



Touch Color LCD



2.5G/10Gbps PoE



Intelligent PoE Management



10G Uplink

Unique Intelligent PoE Management for Power Savings







Power over Ethernet

Enhanced Power Budget

PLANET PoE Solution provides full power budget to satisfy the increasing needs for power consumption of powered devices, such as wireless APs, IP phones, and IP cameras. Their IP-based, remote Web management interfaces also provide an effective central power management solution to monitor and control per port power feeding of deployed powered devices. PLANET PoE Solution with high power capability helps realize commercial-grade and industrial-grade network applications.



Intuitive PoE Management via Touch LCD

PLANET has developed the world's first PoE Managed Switch series with intuitive color touch LCD interface to allow the network management in real time without logging in to the computer, greatly enhancing the management efficiency. The network system, PoE PDs, and even the cable diagnostics can be easily managed through this cutting-edge user-friendly touch LCD panel built in the PoE Switches. Moreover, the Color Touch LCD PoE Switch supplies 10G data transmission capability, high power PoE from IEEE 802.3af/at 30-watt to 60~95-watt ultra power, intelligent PoE functions, and unique ONVIF support to promote the network performance for SMEs, enterprises, public places and industrial hardened environments.



Uniquely Intelligent PoE Management for Power Saving

In order to support users to conveniently manage the PoE system or end-span devices in the client site, PLANET has developed a unique and user-friendly Intelligent PoE Management function which effectively assists the IT managers in improving the efficiency of management, saving the cost of maintenance, and extending the life of products.



PoE Intelligent Temperature Detection and Control function automatically

detects the temperature of the environment and operating product. If the operating product is over normal temperature, this function will be enabled automatically to prevent the product from damage.



The **PoE Power Detection function** improves the working efficiency of IT manager. IT manager can check the total power consumption of all connected devices and power consumption of each connected device. In order to prevent connected devices from damage, this function is automatically enabled.

Extending IP Network Transmission

For long-distance IP network transmission, PLANET network devices are integrated with wireless and wired technologies, such as Ethernet, fiber and coaxial cables, and Power over Ethernet.



Intelligent Powered Device Alive Check

PLANET PoE switches can be configured to monitor connected PD (Powered Device) status in real time via ping action. It will greatly enhance the network reliability through the PoE port resetting the PD's power source and reducing administrator management burden.

PoE PD Alive Check

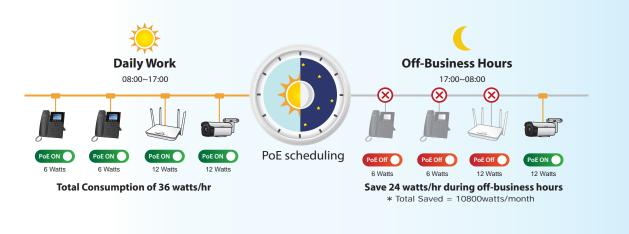






PoE Schedule for Energy Saving

The "PoE schedule" function helps you to enable or disable PoE power feeding for each PoE port during specified time intervals and it is a powerful function to help SMBs or enterprises save power and money.





Scheduled Power Recycling

PLANET PoE switches allow each of the connected PoE IP cameras or PoE wireless access points to reboot at a specific time each week. Therefore, it will reduce the chance of IP camera or AP crash resulting from buffer overflow.

PoE Priority for Critical Service

The PoE power budget can be allocated by priorities or classification and sent alert event logs when power usage reaches the defined threshold.

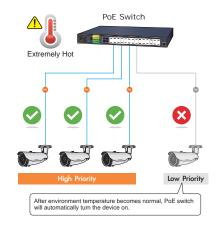




PoE Over Temperature Protection

The automatic Over Temperature Protection helps to prevent power budget overloading while the temperature rises.

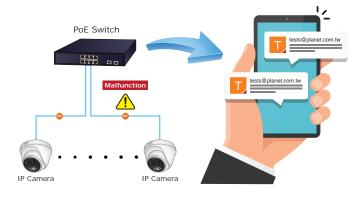




PoE Usage Monitoring

Via the power usage chart in the web management interface, PLANET PoE switches enable the administrator to monitor the status of the power usage of the connected PDs in real time.





SMTP/SNMP Trap Event Alert

Though most NVR or camera management software offers SMTP email alert function, PLANET PoE Switches further provide event alert function to help to diagnose the abnormal device owing to whether or not there is a break of the network connection, loss of PoE power or the rebooting response by PD Alive Check process.

Layer 3 802.3at PoE+ Stackable Managed Switch



PLANET SGS PoE Series is a Layer 3 PoE Stackable Managed Gigabit Switch that provides high density performance, Layer 3 static routing, RIP (Routing Information Protocol) and OSPF (Open Shortest Path First). With the built-in SFP+ slots performing up to 216Gbps switching fabric, the SGS PoE Series can handle extremely large amounts of data in a secure topology linking to an enterprise backbone or high capacity servers. The powerful WRR (Weighted Round Robin)and Network Security features make the SGS PoE Series perform effective data traffic control for ISP and enterprise VoIP, video streaming, and multicast applications. The SGS PoE Series has 24/48 IEEE 802.3at PoE+ ports and PoE budget up to 370/740 (AC+DC) watts for catering to medium-and large-scale VoIP or IP surveillance networks at a lower total cost.

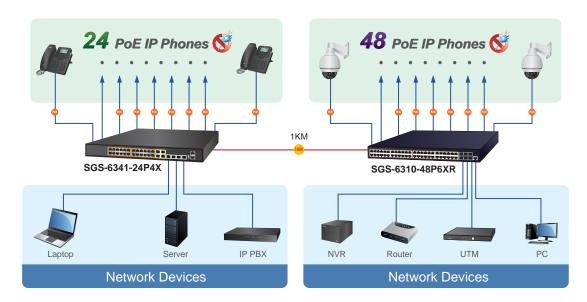
- · Complies with IEEE 802.3at Power over Ethernet Plus, end-span PSE
- Supports PoE power up to 30 watts for each PoE port
- · Remote PoE Power management and monitoring
- IP routing protocol: IPv4/IPv6 Layer 3 Static Routing, RIP and OSPF
- · Single IP address management, supporting up to 24 units stacked together (SGS-6341-24P4X)
- IEEE 802.1Q VLAN, Private VLAN, Q-in-Q and Voice VLAN
- · Layer 2, 3 and 4 Access Control List
- · Quality of Service (QoS)
- IEEE 802.1D/1w/1s Spanning Tree Protocol
- IGMP Snooping v1, v2 and v3, and querier mode
- · Management interface console; telnet; IPv6 and IPv4 Web; SNMP v1, v2c and v3: SSL and SSH

SGS-6341-24P4X

SGS-6310-24P4X

- 10GBASE-X SFP+ port x 4370-watt PoE budget

SGS-6310-48P6XR





Touch LCD 10G Layer 3 802.3at/bt PoE Managed Gigabit Switches





Intuitive LCD for Efficient Management

PLANET GS-5220/GS-6320 Smart LCD Layer 3 802.3at/bt PoE Managed Gigabit Switches provide an intuitive touch panel on their front panels that facilitate the Ethernet management and PoE PD management.

- · IP address, VLAN and QoS configuration
- · PoE management and status
- Port management and status/SFP information
- Troubleshooting: cable diagnostic and remote IP ping
- Maintenance: reboot, factory default and save configuration

The GS-5220/GS-6320 LCD PoE switch models featuring PLANET intelligent PoE management to improve the availability of critical business applications have an awesome feature -- ONVIF Support -- which is specifically designed for co-operating with Video IP Surveillances. From the GUI, you just need one click to search and show all of the ONVIF devices via network application, thus enabling to pinpoint the location of the particular surveillance device for easier inspection and planning.











GS-6320-24UP2T2XV

- PoE++ port x 24
 10GBASE-T copper port x 2
 1G/2.5G/10GBASE-X SFP+ port x 2

- 600-watt PoE budget
 Supports 100~240V AC/48~60V DC

95W

GS-5220-24UPL4XVR

95W

10G L3 802.3bt PoE++ Managed Gigabit Switches



Amazing 802.3bt PoE++ Managed Switches with Convenient and **Smart Detection Feature**

PLANET GS-5220 802.3bt PoE++ Managed Switch series featuring PLANET intelligent PoE management to improve the availability of critical business applications is equipped with multiple 10/100/1000BASE-T ports including 95-watt PoE and additional 10Gigabit SFP+ ports. They have a total power budget of up to 240/600 watts for different kinds of PoE applications.

An awesome feature -- ONVIF Support - is included in the GS-5220 series for interoperating with video IP surveillances. From the GUI, you just need one click to search and show all of the ONVIF devices via network application, allowing you to remotely plan or inspect a production process at a manufacturing plant.

- Supports PoE Power up to 95 watts for each PoE port
- · PoE schedule, scheduled power recycling, PD alive check
- · Supports ONVIF detection
- IPv4/IPv6 Layer 3 static routing and route summarization
- IEEE 802.1Q VLAN, Q-in-Q, Protocol-based and MAC-based VLANs
- 100~240V AC for switch system and PoE; 36~60V DC for switch system

Extractive Power Supply Design to Increase Flexibility





Extractive Power Supply Design to Increase Flexibility

The GS-6322-24P4X is designed with two extractive power module slots to support Redundant Power Supply (RPS) mode or Extended Power Supply (EPS) mode via software setting to handle the demands of power redundancy or additional power for PoE++ ports as needed

- RPS (1+1) mode: Where critical services are supported by PoE application, the secondary PSU is needed to provide backup power in the event of a power outage. When two PSUs are installed, the power budget is the same as that of one PSU.
- EPS (2+0) mode: Where more PoE budget is required to support complete application, the secondary PSU can provide additional PoE power. The two PSUs combined are able to provide a maximum of total PoE power.

The GS-6322-24P4X can work with three optional 920W/1200W/2000W AC power supplies. Its flexible redundant and extended power system is specifically designed for hightech facilities requiring the highest power integrity.

XGS-6320-8UP4X

- 10GBASE-T 802.3bt PoE++ port x 8
 10G/2.5G/1GBASE-X SFP+ port x 2

GS-6311-24HP4X

- 10/100/1000BASE-T 802.3bt PoE++ port x 8
 10/100/1000BASE-T 802.3at PoE++ port x 16
 10G/1GBASE-X SFP+ port x 4
 480-watt PoE budget
 Up to 95 watts per PoE ++ port

GS-5220-24UPL4XR

- 1000/10GBASE-X SFP+ port x 4
 Up to 95 watts of PoE power on 4-pair UTP
 600-watt PoE budget
 Smart fan design for silent operation
 19-inch, 1U rack-mountable installation

GS-5220-8UP2T2X

- 10/100/1000BASE-T port x 2 1G/10G SFP+ port x 2 240-watt PoE budget

MGS-6320-8HP2X

- 1G/10G SFP+ port x 2
 240-watt PoE budget
 Up to 95 watts per PoE port
 13-inch desktop size

GS-6322-24P4X

- 10GBASE-T copper port x 2
 1G/2.5G/10GBASE-X SFP+ port x 2
 Dual power module slots
- EPS(2+0)/RPS(1+1) power management
 Up to 2,280-watt PoE budget



Dual Replaceable Power Module

10G L3 802.3at PoE+ Managed Gigabit Switches



IPv6 Routing and 10G Ethernet Switch Solutions with PoE Plus for **SMBs**

PLANET GS-6311 and GS-6320 Layer 3 Managed PoE Switch series supports both IPv4 and IPv6 protocols, and hardware-based Layer 3 static routing capability. They comply with IEEE 802.3at Power over Ethernet Plus (PoE+), equipped with 8 to 48 10/100/1000BASE-T Gigabit Ethernet ports and 2 or 4 10G SFP+ uplink slots. All their Gigabit Ethernet ports when integrated with an 802.3at PoE+ injector can be in full operation.

Extended 10G Network Infrastructure Solution

With the 2/4 built-in SFP+ slots, the GS-6311/GS-6320 series performs up to 176Gbps non-blocking switch fabric to handle extremely large amounts of data. It greatly helps SMBs to build 10Gbps Ethernet network, fulfilling the need of backbone connection, heavy transmission of video streaming services, cloud services and NAS applications at an affordable price.

GS-6311-48P6X

GS-6311-24HP4X

- 10/100/1000BASE-T 802.3bt PoE++ port x 8 10/100/1000BASE-T 802.3at PoE++ port x 16

GS-6320-8P2X

10G L3 802.3at/802.3bt Managed Multigigabit Switches



Multigigabit 2.5G Switch Solution

The MGS-6311-8P2X is PLANET's first Multigigabit Layer 3 Managed Switch designed in compact size. Offering 8-port PoE 2.5GBASE-T and 2-port dual speed 10G SFP+, it breaks the bandwidth limitation of connecting the wireless network with the wired network. Featuring L3 routing and PLANET Intelligent PoE functions, it provides a highlysecure, environment-friendly network management and accelerates the deployment of wireless network infrastructure for smart cities.

MGS-6320-8HP2X

- 10/100/1000BASE-T 802.3at PoE+ port x 4 1G/2.5G/10G SFP+ port x 2

MGS-6311-8P2X

- 10G/1GBASE-X SFP+ port x 2 240-watt PoE budget

L2+ 802.3at PoE+ Managed Gigabit Switches



To meet the PoE network applications requiring higher power supply with Gigabit speed transmission, PLANET L2+ 802.3at PoE+ Managed Switches provide user-friendly but advanced IPv6 and IPv4 management interfaces to bring out efficiently centralized High Power PoE management. It offers IPv4 and IPv6 VLAN routing feature which allows to crossover different VLANs and different IP addresses for the purpose of having a highlysecure, flexible management and simpler networking applications.

As an advanced PoE switch designed for non-stop surveillance or wireless networks, the L2+ Managed PoE switches feature intelligent PoE functions such as PD alive check, scheduled power recycling and over-temperature protection to improve the availability of critical business applications. Time-based PoE schedule can be used to control PoE power feeding during specified time intervals to help companies and campuses to save power and monev.

- · Complies with IEEE 802.3at/af Power over Ethernet end-span PSE
- Supports PoE Power up to 30.8 watts for each PoE port
- Remote PoE power management and monitoring
- · Supports PD alive check, PoE schedule, scheduled power recycling and over-temperature protection
- · IPv4 and IPv6 Layer 3 static routing
- IEEE 802.1Q VLAN, Private VLAN, Q-in-Q and Voice VLAN
- Layer 2, 3 and 4 Access Control List
- Quality of Service (QoS)
- IEEE 802.1D/1w/1s Spanning Tree Protocol
- IGMP snooping v1, v2 and v3, and querier mode
- · Management interface console, telnet
- IPv6 and IPv4 Web; SNMP v1, v2c and v3 SSL and SSH
- · DHCP snooping, ARP inspection and IP Source Guard
- · DHCP Relay and DHCP Option 82

GS-5220-8P2T2S

WGSW-20160HP

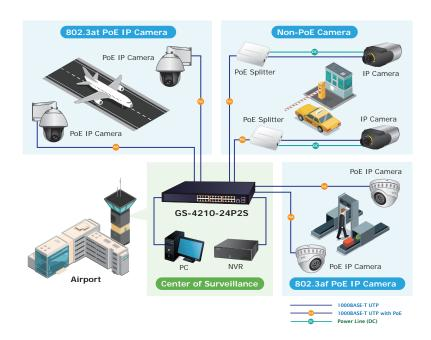
WGSW-24040HP4

L2/L4 802.3at/bt PoE Managed Gigabit Switches



The L2/L4 802.3at/bt PoE Managed Gigabit Switches allow users to flexibly connect standard and high powered devices simultaneously. To facilitate power management, the Switches come with powerful PoE management features such as over temperature protection, usage threshold alert and auto power allocation to prevent power budget overloading. The PoE power budget can be allocated by priorities or classification and send alert event logs when power usage reaches the defined threshold.

- · Complies with IEEE 802.3at/bt Power over Ethernet end-span PSE
- Supports PoE power up to 30.8/60 watts for each PoE port
- · Remote PoE power management and monitoring
- · Supports PD alive check, scheduled power recycling and time-based PoE schedule and over temperature protection
- IEEE 802.1Q VLAN, Private VLAN and Q-in-Q
- · Layer 3 and 4 Access Control List
- · Quality of Service (QoS)
- IEEE 802.1D/1w Spanning Tree Protocol
- IGMP snooping v1 and v2, MLD snooping
- Management interface console; Telnet Web; SNMP v1, v2c and v3; SSL and SSH



GS-4210-8P2S/GS-4210-8P2C

- 10/100/1000BASE-T with 802.3at PoE+ port x 8
 100/1000BASE-X SFP port x 2

- 120-watt PoE budget
 12-inch desktop size, 1U rack-mountable
 Smart fan design for silent operation

GS-4210-8HP2S/GS-4210-8UP2S

- 10/100/1000BASE-T with 802.3bt PoE++ port x 8 (GS-4210-8UP2S)
 10/100/1000BASE-T with 802.3bt PoE++ port x 2 (GS-4210-8HP2S)
 10/100/1000BASE-T with 802.3at PoE+ port x 6 (GS-4210-8HP2S)
 100/1000BASE-X SFP port x 2
 240-/180-watt PoE budget
 12-inch desktop size, 1U rack-mountable
 Smart fan design for silent operation

GS-4210-16P4C/GS-4210-16P2S

- port x 16 10/100/1000BASE-T port x 4
- 100/1000BASE-X SFP port x 2/4240-/220-watt PoE budget

GS-4210-24P2S

GS-4210-24P4C/GS-4210-24PL4C

- port x 24

 10/100/1000BASE-T port x 4

 100/1000BASE-X SFP port x 4

 280-/430-watt PoE budget

 Smart fan design for silent operation

GS-4210-24HP4C

GS-4210-48P4S

GS-4210-16UP4C/GS-4210-24UP4C

- port x 16/24

 10/100/1000BASE-T port x 4

 100/1000BASE-X SFP port x 4

 Up to 95 watts of PoE power on 4-pair UTP

 400/600-watt PoE budget

95W

L2/L4 802.3at PoE+ Managed Switches



PLANET L2/L4 Managed 802.3af/at PoE switches provide a cost-effectiveness advantage to local area network and are widely accepted in SMB office network. They provide intelligent Layer 2 data packet switching and management functions, friendly web user interface, and stable operation. They also comply with Power over Ethernet (PoE) at an affordable price. The Managed PoE switches feature 8-port PoE to 24-port PoE choices to meet various customer requirements. They offer a rack-mountable, safe and reliable power solution for SMBs deploying PoE VoIP systems and PoE wireless networks, or requiring enhanced data security and network traffic management.


Unmanaged LCD PoE+ Switches

PLANET LCD PoE Switches are an ideal Plug and Watch Power over Ethernet solution which provides quick installation, real-time PoE work status monitoring and immediate troubleshooting through its unique LCD display to improve work efficiency and quality without any PC or software required.

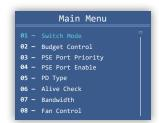
The LCD monitors of the LCD PoE Switches clearly show the PoE loading of each port, total PoE power usage and system status, such as overload, low voltage, over voltage and high temperature. With its brand-new LCD monitor, user is able to obtain detailed information about real-time PoE working condition of the LCD PoE Switches directly. Also the Power Budget Control function helps to prevent power budget overloading.



LCD Monitor Status









FGSD-1008HPS

- 10/100/1000BASE-T port x 21000BASE-X SFP port x 2

FGSW-1816HPS

FGSW-2624HPS/FGSW-2624HPS4

- 1000BASE-X SFP port x 2 240-/370-watt PoE budget

GSD-1222VHP

- 10/100/1000BASE-T with 802.3 at PoE+ port x 8 10/100/1000BASE-T uplink port x 2

- Hardware DIP Switch, including Standard, VLAN and Extend mode.

GSW-1820VHP/GSW-2620VHP

FGSD-1022VHP

- 10/100BASE-TX with 802.3 at PoE+ port x 8
 10/100/1000BASE-T uplink port x 2

- LCD with real-time PoE port status display, and power and alarm alerts

FGSW-1822VHP/FGSW-2622VHP

- 300-watt PoE budget
 LCD with real-time PoE port status display, and

LoRa AloT

Industrial Flat-type PoE+ Switches

Easily-deployed and Expanded PoE Network

Designed to be installed in a wall enclosure or simply mounted at any convenient location on a wall, PLANET Industrial Flat-type PoE+ Switches are an ideal solution to meeting the demand of sufficient PoE power for the network applications such as building/home automation network, Internet of things (IoT), and wired and wireless IP surveillance.

Innovative Wall-mount Installation

The Industrial Flat-type PoE+ Switches adopt "Front Access" design, making the installing, cable wiring, LED monitoring and maintenance of the Industrial Flat-type PoE+ Switches placed in an enclosure easier for technicians to manage. Its magnetic wall mounting or DIN rail installation enables its efficient use of enclosure space, thereby making its usability more flexible.

WGS-6325-8UP2X

- 2500/1000/100BASE-T 802.3bt PoE++
- 10/100/1000BASE-T with 802.3bt PoE++ port x 4
- 10G/2.5G/1GBASE-X SFP+ port x 2
- Up to 480-watt PoE budget
- Up to 95 watts per PoE++ port
- IPv4/IPv6 OSPF dynamic outing
- ERPS Ring Data Recovery time < 10ms
- Supports Modbus TCP/IP Protocol
 48~54V DC dual power design







WGS-5225-8UP2SV

- 2.4-inch color LCD touch screen
- 10/100/1000BASE-T with 802.3bt PoE++ port x 8
- 100/1000/2500BASE-X SFP port x 2
- Up to 720-watt PoE budget
- Up to 95 watts per PoE port
- ERPS Ring Data Recovery time < 10ms
- Supports Modbus TCP/IP Protocol
- 48~54V DC dual power design





WGS-5225-8P2SV

- 2.4-inch color LCD touch screen with management functions
- 8-port 10/100/1000BASE-T with 802.3at PoE+
- 2-port 100/1G/2.5GBASE-X SFP
- ERPS Ring Data Recovery time < 10ms
- IPv4/IPv6 Layer 3 static routing
- Supports Modbus TCP/IP Protocol
- 48~56V DC dual power design
- -20~70 degrees C operating temperature
- 240-watt PoE budget





WGS-5225-8P2S

- 8-port 10/100/1000BASE-T with 802.3at PoF+
- 2-port 100/1G/2.5GBASE-X SFP
- ERPS Ring Data Recovery time < 10ms
- IPv4/IPv6 Layer 3 static routing
 Supports Modbus TCP/IP Protocol
- 48~56V DC dual power design
- -40~75 degrees C wide operating temperature
- 240-watt PoE budget

WGS-4215-8HP2S

- 10/100/1000BASE-T 802.3bt PoE++ port x 8
- 10/100/1000BASE-T 802.3at PoE+ port x 4
- 100/1000BASE-X SFP port x 2
- 360-watt PoE budget
- PD alive check, scheduled power recycling and time-based PoE schedule
- IPv6 and IPv4 Web; Telnet; SNMPv1, v2c, v3; SSH/TLS management





WGS-4215-16P2S

- 16-port 10/100/1000T with 802.3at PoE+
- 2-port 100/1000X SFP
- -10 to 60 degrees C wide operating temperature
- 48~56V DC dual power input
- 200-watt PoE budget, up to 16 PoE port
- PD alive check, scheduled power recycling and time-based PoE schedule
- IPv6 and IPv4 Web; Telnet; SNMPv1, v2c, v3; SSH/SSL management
- QoS, bandwidth control, storm control, Layer 3/4 access control list
- STP/RSTP/MSTP, LACP



WGS-4215-8P2S

- 8-port 10/100/1000T with 802.3at PoE+
- 2-port 100/1000X SFP
- -40 to 75 degrees C wide operating temperature
- 48~56V DC dual power input
- 200-watt PoE budget
- IPv6 and IPv4 Web; Telnet; SNMPv1, v2c, v3; SSH/SSL management
- QoS, bandwidth control, storm control, Layer 3/4 access control list
- STP/RSTP/MSTP, LACP



WGS-804HPT

- 4-port 10/100/1000BASE-T with 802.3at PoE+
- 4-port 10/100/1000BASE-T
- -40 to 75 degrees C wide operating temperature
- 48~56V DC redundant power
- IPv6 and IPv4 Web, Telnet and SNMP management
- 802.1Q VLAN, MSTP and IGMP snooping
- LED indicators for PoE usage and status
- 144-watt PoE budget





WGS-818HP/WGS-814HP/ WGS-804HP

- 8-port 10/100/1000BASE-T with 802.3at PoE+
- 4-port 10/100/1000BASE-T with 802.3at PoE+
- 4-port 10/100/1000BASE-T
- -10 to 60 degrees C operating temperature
- 48~56V DC redundant power
- LED indicators for PoE usage and status
- 120-watt/60-watt PoE budget



Industrial Flat-type Gigabit PoE+ Routers

WGR-500-4PV

- · 2.4-inch color LCD touch screen with management functions
- · 4-port 10/100/1000BASE-T with 802.3at PoE+
- · 802.1Q VLAN and IGMP proxy
- PoE schedule, scheduled power recycling, PD alive check
 IPv6 support for IoT Networking
- Secure firewall protection
- · VLAN support for isolated traffic and security





WGR-500-4P

- · 4-port 10/100/1000BASE-T with 802.3at PoE+
- 802.1Q VLAN and IGMP proxy
- PoE schedule, scheduled power recycling, PD alive check
- IPv6 support for IoT Networking
- · Secure firewall protection
- · VLAN support for isolated traffic and security



Unmanaged PoE+/PoE++ Switches

GSD-1022UP

- 10/100/1000BASE-T with 802.3bt PoE++ port x 2 and 802.3at PoE port x4
- 10/100/1000BASE-T port x 2
- 120-watt PoE budget
- 802.3bt PoE++/Legacy via DIP selection
 Compact size, wall-mountable







GSD-604HP

- 10/100/1000BASE-T with 802.3at PoE+ port x 4
- 10/100/1000BASE-T port x 2
- 55-watt PoE budget
- Port-based VLAN via DIP selection
- · Compact size, wall-mountable



GSD-804P

- · 10/100/1000BASE-T with 802.3at PoE port x 4
- 10/100/1000BASE-T port x 4
- 55-watt PoE budget
- 10-inch, 1U rack-mountable
- · Hardware-based DIP switch for Standard, VLAN and Extend mode selection



GSD-908HP

- 10/100/1000BASE-T with 802.3at PoE+ port x 8
- 10/100/1000BASE-T port x 1
- · 100-watt PoE budget
- · Compact size, wall-mount and magnetic wall mountable

GSD-1008HP

- 10/100/1000BASE-T with 802.3at PoE+ port x 8
- 10/100/1000BASE-T port x 2
- · Hardware-based DIP switch for Standard, VLAN and Extend mode selection
- · 120-watt PoE budget
- 9-inch, 1U rack-mountable

MGS-910XP

- 10/100/1000/2500BASE-T 802.3at PoE+ port x 8
- 10G SFP+ port x 1
- 120-watt PoE budget
- · Desktop size, 1U rack-mountable



GSD-2022P

Gigabit

- 10/100/1000BASE-T with 802.3at PoE+ port x 16
- 10/100/1000BASE-T port x 2 1000BASE-X SFP port x 2
- 185-watt PoE budget
- Hardware-based DIP switch for Standard. VLAN and Extend mode selection
- · Desktop size, 1U rack-mountable

GSW-1820HP

- 10/100/1000BASE-T with 802.3at PoE+ port x 16
- 1000BASE-X SFP port x 2
- Hardware-based DIP switch for Standard, VI AN and Extend mode selection
- · 220-watt PoE Power budget
- 19-inch, 1U rack-mountable

GSW-2620HP

- 10/100/1000BASE-T with 802.3at PoE+ port x 24
- 1000BASE-X SFP port x 2
- · Hardware-based DIP switch for Standard, VLAN and Extend mode selection
- 220-watt PoE Power budget • 19-inch, 1U rack-mountable





GSW-2824P

- · 10/100/1000BASE-TX 802.3at PoE+
- 10/100/1000BASE-T port x 4
- 250-watt PoE budget
- · Hardware-based DIP switch for Standard, VLAN and Extend mode selection



- 1000BASE-X SFP port x 2
- 19-inch, 1U rack-mountable

FSD-604HP

- 10/100BASE-TX with 802.3at PoE+ port x 4
- 10/100BASE-TX port x 2
- Extend power + data and port-based VLAN via DIP selection
- 60-watt PoE budget
- · Internal AC, fanless design



FSD-1008HP

- 10/100BASE-TX with 802.3at PoE+ port 8
- 10/100BASE-TX port x 2
- Hardware-based DIP switch for Standard, VLAN and Extend mode selection
- 120-watt PoE budget
- 9-inch, 1U rack-mountable

FGSD-1011HP

- 10/100BASE-TX with 802.3at PoE+ port x 8
- 10/100/1000BASE-T port x 1, 100/1000X SFP port x 1
- · Hardware-based DIP switch for Standard, VLAN and Extend mode selection
- · 120-watt PoE budget
- 9-inch, 1U rack-mountable





FGSD-1821P

Ethernet

Fast

- 10/100BASE-TX 802.3at PoE+ port x 16
- 10/100/1000BASE-T port x 2
- 1000BASE-X SFP port x 1
- 185-watt PoE budget
- · Hardware-based DIP switch for Standard,
- VLAN and Extend mode selection · Desktop size, 1U rack-mountable





FGSD-2621P

- 10/100BASE-TX 802.3at PoE+ port x 24
- 10/100/1000BASE-T port x 2
- 1000BASE-X SFP port x 1
- 185-watt PoE budget
- Hardware-based DIP switch for Standard, VLAN and Extend mode selection
- Desktop size, 1U rack-mountable





-

FGSW-2511P

- 10/100BASE-TX with 802.3at PoE+ port x 24
- 10/100/1000BASE-T port x 1, 1000X SFP port x 1
- Hardware-based DIP switch for VLAN, QoS and Extend mode selection
- 190-watt PoE budget





Multi-port PoE Injector Hubs

Quick and Easy PoE Network Deployment

PLANET PoE Injector Hubs provide 4-/12-/24-port IEEE 802.3at/bt Power over Ethernet injector functions and comply with IEEE 802.3, IEEE 802.3u, IEEE 802.3at and IEEE 802.3at standards. This series supports PoE power for any remote IEEE 802.3at/bt powered device (PD) like wireless access point, IP phone, and IP camera.

Easy Cabling Installation

The PoE Injector Hubs are installed between a regular Ethernet Switch and PDs; they inject power to the PDs without affecting the data transmission performance. They offer a cost effective and quick solution to upgrading network system to IEEE 802.3at/bt Power over Ethernet system without replacing the existing Ethernet Switch.

- Complies with IEEE 802.3at/bt Power over Ethernet mid-span PSE
- PoF power up to 95-watt for PoF output
- · Remote power feeding up to 100m
- · Full power support for each PoE port

- · Automatically detects the powered device (PD)
- · Indication of LED indicator power input
- 100~240VAC, 50/60Hz, universal power supply

802.3bt PoE++ Injector Hubs

UPOE-800G

- 10/100/1000BASE-T "Data" input port x 8
- 10/100/1000BASE-T "Data + Power" output port x 8
- 400-watt PoE budget
- PoE Power up to 95 watts for each PoE port
- · Web management interface
- · SNMP Trap and PoE schedule
- 19-inch, 1U rack-mountable







UPOE-1600G

- 10/100/1000BASE-T "Data" input port x 1610/100/1000BASE-T "Data + Power" output
- port x 16
- · 600-watt PoE budget
- PoE Power up to 95 watts for port 1 to port 8
- PoE Power up to 60 watts for port 9 to port 16
- · Web management interface
- · SNMP Trap and PoE schedule
- 19-inch, 1U rack-mountable







UPOE-2400G

- 10/100/1000BASE-T "Data" input port x 2410/100/1000BASE-T "Data + Power" output port x 24
- 800-watt PoE budget
- PoE Power up to 95 watts for port 1 to port 8
- PoE Power up to 60 watts for port 9 to port 24
- Web management interface
- SNMP Trap and PoE schedule
- 19-inch, 1U rack-mountable







802.3bt PoE++ Injector Hubs

UPOE-400

- 10/1G/2.5G/5GBASE-T "Data" input port x 4
- 10/1G/2.5G/5GBASE-T "Data + Power" output port x 4
- 160-watt PoE budget
- Hardware-based DIP switch for 802.3bt PoE++, PoH and Force mode selection
- · Compact size, wall-mountable









- 10/100/1G/2.5G/5GBASE-T "Data" input port x 2
- . 10/100/1G/2.5G/5GBASE-T "Data + Power" output port x 2
- Up to 90-watt of PoE power on 4-apir UTP
- 180-watt PoE budget
- -40~75 degrees C wide operating temperature
- · IP30 metal case, DIN-rail and wallmountable









IPOE-470/IPOE-470-12V

- 10/100/1000BASE-T "Data" input port x 4
- 10/100/1000BASE-T "Data + Power" output port x 4
- Up to 95-watt of PoE power on 4-apir UTP
- 240-watt PoE budget
- -40~75 degrees C wide operating temperature
- · IP30 metal case, DIN-rail and wallmountable







802.3at PoE+ Injector Hubs

HPOE-460

- 10/100/1000BASE-T "Data" input port x 410/100/1000BASE-T "Data + Power" output port x 4
- 120-watt PoE budget
- PoE Power up to 30.8 watts for each PoE port
- · Compact size, wall-mountable

POE-1200G

- 10/100/1000BASE-T "Data" input port x 1210/100/1000BASE-T "Data + Power" output port x 12
- 220-watt PoE budget
- PoE Power up to 30.8 watts for each PoE port
- Web management interface
- SNMP Trap and PoE schedule
- 19-inch, 1U rack-mountable

POE-2400G

- 10/100/1000BASE-T "Data" input port x 24
- 10/100/1000BASE-T "Data + Power" output port x 24
- 440 watt PoE budget
- PoE Power up to 30.8 watts for each PoE port
- · Web management interface
- · SNMP Trap and PoE schedule • 19-inch, 1U rack-mountable





HPOE-1200G

- 10/100/1000BASE-T "Data" input port x 1210/100/1000BASE-T "Data + Power" output port x 12
- 360-watt PoE budget
- PoE Power up to 30.8 watts for each PoE port
- Web management interface
- · SNMP Trap and PoE schedule
- 19-inch, 1U rack-mountable



HPOE-2400G

- 10/100/1000BASE-T "Data" input port x 24 10/100/1000BASE-T "Data + Power" output port x 24
- 720-watt PoE budget
- PoE Power up to 30.8 watts for each PoE port
- Web management interface
- SNMP Trap and PoE schedule
- 19-inch, 1U rack-mountable



Single-port PoE Injectors & Splitters

PLANET Single-port PoE Injectors and Splitters are compliant with IEEE 802.3af/at 30-watt PoE and IEEE 802.3bt Ultra PoE standard to help achieve a more flexible network deployment. The PoE injectors insert power into Ethernet cables and allow the cable between the PoE injector and splitter to transfer data and power simultaneously. The PoE splitter is paired with the injector to turn the non-PoE devices into PoE-ready equipment. The maximum distance between the injector and splitter is 100 meters.

802.3bt PoE++ Injectors

POE/IPOE Series

- · Complies with IEEE 802.3bt Power over Ethernet
- · Maximum power up to 95 watts
- Auto-detection of IEEE 802.3bt PoE++ PDs from being damaged by incorrect installation

IPOE-171-60W/IPOE-171-95W

- Up to 95 watts of PoE power on 4-pair UTP
- Data and power over one Ethernet cable up to 100 meters
- Backward compatible with IEEE 802.3at/af PD device
- Supports 10/100/1G/2.5G/5G applications
- -40 to 75 degrees C wide operating temperature
- IP30 metal case, DIN-rail and wall-mountable









POE-171A-60/POE-171A-95

- Up to 95 watts of PoE power on 4-pair UTP
- Data and power over one Ethernet cable up to 100 meters
- Backward compatible with IEEE 802.3at/af PD device
- Supports 10/100/1G/2.5G/5G applications



POE-176-95

- 802.3bt PoE++ compliant, up to 95-watt power output
- DIP switch for 802.3bt/Force mode selection
- Supports 10/100/1G/2.5G/5G/10G applications







POE-171

- Up to 60 watts of PoE power on 4-pair UTP
- Data and power over one Ethernet cable up to 100 meters
- Backward compatible with IEEE 802.3at/af PD device
- Supports 10/100/1000BASE-T applications

POE-172/POE-173

302**.**3b

- Up to 60 watts of PoE power on 4-pair UTP
- Data and power over one Ethernet cable up to 100 meters
- Backward compatible with IEEE 802.3at/ af PD device
- Supports 10/100/1000BASE-T applications





POE-175-95

- Up to 95 watts of PoE power on 4-pair UTPData and power over one Ethernet cable up
- to 100 meters
- Supports 10/100/1000BASE-T applications







IGUP-805AT/IGUP-1205AT/ IGUP-2205AT

- 1-/1-/2-port 10/100/1000BASE-T 802.3bt PoE++ type-4 PSE
- 1-/2-/2-port 100/1000BASE-X SFP
- -40 to 75 degrees C wide operating temperature.
- 12-56V DC redundant power
- 90W/90W/180W PoE budget
- DIP switch for 802.3bt/PoH/Force mode control







IPOE-175

- Up to 60 watts of PoE power on 4-pair UTP
- Data and power over one Ethernet cable up to 100 meters
- IP67 and IK10-rated aluminum case
- -40~75 degrees C wide operating temperature
- 24~56V DC to 55V power boost technology



Ultra PoE Splitters

POE-171S/POE-172S

- 10/100/1000BASE-T "Data" output port x 1
- 10/100/1000BASE-T "Data + Power" input port x 1
- Up to 50/60 watt power output
- Supports 12V/19V/24V DC power output by DIP switch





802.3bt PoE++ Splitters

POE-176/IPOE-176S

- · 10G/5G/2.5G/1G/100Mbps "Data"output
- 10G/5G/2.5G/1G/100Mps Data + Power"802.3bt PoE++ input port x 1
- Compliant with IEEE 802.3bt PoE++ PD
- · Up to 60 watt power output
- Supports 12V/19V/24V DC power output by DIP switch
- · -40 to 75 degress C wide operating temperature (IPOE-176S)
- · IP30 metal case, DIN-rail or wall-mountable (IPOE-176S)







POE-173S/IPOE-173S

- 10/100/1000BASE-T "Data" output port x 1
- 10/100/1000BASE-T "Data + Power" input port x 1
- Up to 60 watt power output
- Supports 12V/24V DC power output by DIP switch (IPOE-173S)
- 40 to 75 degrees C wide operating temperature (IPOE-173S)
- IP30 metal case, DIN-rail and wall-mountable (IPOE-173S)
- Compliant with IEEE 802.3bt PoE++ PD





IPOE-175S

- Supports 12V DC, 60-watt power output
- IP67 and IK10-rated aluminum case
- -40~75 degrees C wide operating temperature
- Compliant with IEEE 802.3bt PoE++ PD
- Supports 10/100/1G applications







802.3at PoE+ Injectors & Splitters

POE/IPOE/GTP Series

- Complies with IEEE 802.3af/at Power over Ethernet
- Maximum power up to 30.8 watts
- Auto-detection of PoE+ IEEE 802.3at PDs from being damaged by incorrect installation

GTP-805A

- 10/100/1000BASE-T "Data + Power" output
- 1000BASE-X "Data" input port x 1
- · Mid-span PSE
- · Made of metal

POE-161

- 10/100/1000BASE-T "Data" input port x 1
- 10/100/1000BASE-T "Data + Power" output port x 1
- Mid-span PSE
- · Made from plastic

POE-163/POE-165

- 10/100/1000BASE-T "Data" input port x 1 (POE-163)
- 10/100/1000BASE-T "Data + Power" output port x 1 (POE-163)
- 10/100/1G/2.5G/5Gbps "Data" input port x 1 (POE-165)
- 10/100/1G/2.5G/5Gbps "Data + Power" output port x 1 (POE-165)
 • Mid-span PSE
- Plastic compact size, internal 100-240V AC power supply







IGTP-805AT/IGTP-802T/

IGTP-802TS/IGTP-815AT

(SFP interface)

• 100/1000BASE-X single/ multi mode LC

· Link Fault Pass-through (LFP) support

• 10/100/1000BASE-T with 802.3at PoE+ port x 1

-40 to 75 degrees C operating temperature

· IP30 metal case, DIN-rail and wall-mountable



IPOE-162

mountable

- 10/100/1000BASE-T "Data" input port x 1
- 10/100/1000BASE-T "Data + Power" output
- -40 to 75 degrees C operating temperature · IP30 metal case, DIN-rail and wall-





IPOE-165

- Up to 30 watts of PoE power on UTP
- · Data and power over one Ethernet cable up to 100 meters
- · IP67and IK10-rated aluminum case
- -40~75 degrees C wide operating temperature
- 24~56V DC to 54V power boost technology





IPOE-260/IPOE-260-12V

- 10/100/1000BASE-T "Data" input port x 2
- 10/100/1000BASE-T "Data + Power" output
- -40 to 75 degrees C operating temperature
- IP30 metal case, DIN-rail and wall-mountable

IPOE-162S

- 10/100/1000BASE-T "Data" output port x 1
- 10/100/1000BASE-T "Data + Power" input port x 1
- Power output: 12V/24V DC, max.2A -40 to 75 degrees C operating temperature
- IP30 metal case, DIN-rail and wall-mountable







POE-161S/POE-162S

- 10/100/1000BASE-T "Data" output port x 1 10/100/1000BASE-T "Data + Power" input port x 1
- Made from plastic
- Power output: 5V/12V DC, max. 5A (POE-161S)
- Power output: 12V/24V DC, max. 2A (POE-162S)







802.3af PoE Injectors

POE/FTP Series

- · Complies with IEEE 802.3af Power over Ethernet
- Data and power transmission distance up to 100 meters
- · Maximum power up to 15.4 watts

FTP-802/802S15

- 10/100BASE-TX "Data + Power" output port x 1
- 100BASE-FX "Data" input port x 1
- End-span PSE
- Made of metal



- Auto-detection of PoE IEEE 802.3af equipment and devices from being damaged by incorrect installation
- · Desktop size, wall-mountable

POE-152

- 10/100/1000BASE-T "Data" input port x 1
- 10/100/1000BASE-T "Data + Power" output port x 1
- End-span PSE
- Made from plastic





PoE Extenders

PLANET PoE Extenders are a newly-designed and simple device which extends both the reach of Ethernet data and power over the standard 100m (328 ft.) RJ45 UTP cable to 200m, 300m or longer distance, making the network installations more efficient and cost-effective.

POE/IPOE-E Series

- Extends the range of PoE by an additional 100 meters (328ft.) or more
- Forwards both Ethernet data and PoE power to remote devices
- · Multiple units, daisy-chain installation supported

- No external power cable required for installation
- · Compact size, wall-mountable
- · Plug and Play

802.3bt PoE++ Extenders

IPOE-E174

- Forwards both Ethernet data and in-line power to 4 remote devices
- power to 4 remote devices
 1-port 802.3bt PoE++ PD
- 4-port IEEE 802.3af/at Power over Ethernet/ end-span PSE
- Supports PoE output power up to 30.8 watts for each PoE port
- Extends the range of PoE for an additional 100 meters (328ft.)
- -40 to 75 degrees C wide operating temperature
- No external power cable required for installation
- Plug and Play, no software required





POE-E304/WGS-E304PT

- Forwards both Ethernet data and in-line power to 4 remote devices
- 1-port 802.3bt PoE++ Power over Ethernet PD
- 4-port IEEE 802.3af/at Power over Ethernet/end-span PSE
- Supports PoE output power up to 30.8 watts for each PoE port
- Extends the range of PoE for an additional 100 meters (328ft.)
- No external power cable required for installation
- Plug and Play, no software required





IPOE-E302/POE-E301

- 10/100/1000BASE-T "Data + Power" shielded RJ45 input port x 1, 802.3bt PoE++ PD compliant
- 10/100/1000BASE-T "Data + Power" shielded RJ45 output port x 2
- Max. total PoE budget up to 60 watts
- -40 to 75 degrees C wide operating temperature (IPOE-E302)
- Extends Cat.5 cable installations to beyond 100 meters





802.3at/af PoE Extenders

POE-E201

- 10/100/1000BASE-T "Data + Power" output port x 1
- 10/100/1000BASE-T "Data + Power" input port x 1
- Complies with IEEE 802.3af/at Power over Ethernet mid-span
- Maximum extended distance up to 500m







POE-E202

- 10/100/1000BASE-T "Data + Power" output port x 2
- 10/100/1000BASE-T "Data + Power" input port x 1
- Complies with IEEE 802.3af/at Power over Ethernet mid-span
- Maximum extended distance up to 300m



Long Reach PoE L2/L4 IPv6 Managed Switches

LRP Series







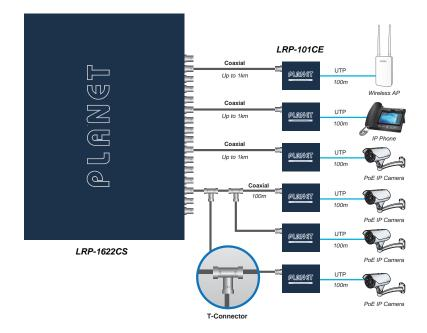




PLANET Long Reach PoE (LRP) solution is designed to extend IP Ethernet transmission and inject power over an existing coaxial cable for distance up to 1000m (3280ft) into PoE IP camera, PoE wireless AP and any 802.3af/at complied powered device (PD).

The Long Reach PoE solution consists of an LRP switch/injector and LRP extender which can work without any power adapter anywhere on your network infrastructure. It is a perfect solution for sending IP video links and power to remote PoE IP camera installation that is beyond the 100-meter distance limit of Ethernet.

- · Re-use the existing coaxial cable that eliminates power cabling with Power over coaxial (PoC)
- Data and Power over coaxial up to 1km
- · Up to 36-watt power output per PoC port
- PD alive check, scheduled power recycling and time-based PoE schedule
- · IEEE 802.1Q VLAN, Q-in-Q, Private VLAN and GVRP
- IEEE 802.1w RSTP, IEEE 802.1s MSTP and loop protection
- IGMP snooping v2 and v3 and MLD snooping
- · QoS, Voice VLAN and bandwidth control
- · Layer 2, 3 and 4 Access Control List
- · IPv4 and IPv6 Web interface; Telnet; SNMP v1, v2c and v3; SSH and SSL management



LRP-822CS

- Long Reach PoE over coaxial port x 8
 100/100/1000BASE-T port x 2
 100/1000BASE-X SFP port x 2

- Up to 36 watts per PoC port
 Power over coaxial up to 1km

LRP-1622CS

LRP-422CST

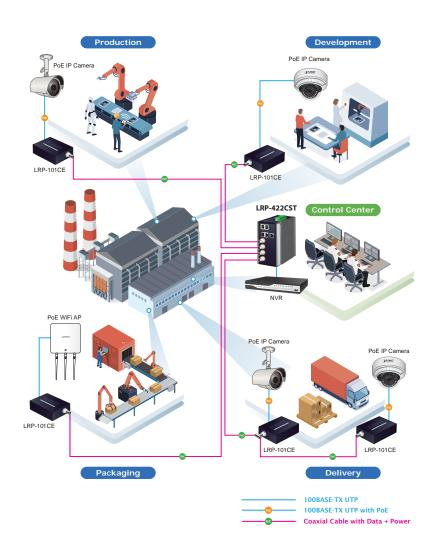
- 100/1000BASE-X SFP port x 2150-watt PoE budget

Long Reach PoE Injectors & Extenders

LRP-101 series



The LRP-101CE/LRP-101UE PoE Extender, which sources power from the LRP switch or LRP injector, is a Single-port, 802.3at High Power over Ethernet Injector providing a maximum of up to 25 watts of power output over Ethernet cable which allows data and power to transmit simultaneously through the cable to PoE PD (Powered Device).



Single Port Injector

LRP-101CH

LRP-101UH

- 1-port UTP with passive PoE PSE1-port 10/100TX RJ45 with 802.3at PoE+

LRP-111UH

- -40~75 degrees C operating temperature
 IP30 compact-sized case, DIN-rail or wall-

Single Port Extender

LRP-101CE

- 1-port BNC with passive PoE PD
 1-port 10/100TX RJ45 with 802.3at PoE+ PSE to remote PoE IP camera/AP
- -20 ~ 70 degrees C operating temperature

LRP-101UE

- 1-port 10/100TX RJ45 with 802.3at PoE+ PSE to remote PoE IP camera/AP
 -20 ~ 70 degrees C operating

LRP-111UE

- -40~75 degrees C operating temperature
 IP30 compact-sized case, DIN-rail or wall-